qt-TrophyTitling-manual



Tiny Tips for BIG Picture Scrapbook Pages, Part Three 3 Easy-To-Remember Tips for Trophy Titling by Jen White

Don't settle for an ordinary title on a big picture scrapbook page. Instead, use a trophy title! Trophy titles are written in a fabulous font (or two) and are always very prominent on your page.

©2019 Digital Scrapper Terms of Use

For this tutorial you will need:

- Photoshop Elements or Adobe Photoshop
- Two contrasting display fonts (see recommendation & links below)

One Big Rule for Trophy Titles

- Trophy Titles are BIG and beautiful.
 - Make the title at least 1/2 the size of the scrapbook page.
 - Next to the subject of the photo, the title should be the second thing that

captures your attention when taking in the details of the page.



Tip One: Use Different Font Categories

- Use display fonts fonts that are extraordinary.
- When using more than one font, use opposing fonts, like script with san serif.

Tip Two: Use Different Opacities


- Use the same color.
- Set the main word to full opacity.
- Set the secondary word to 50% opacity.

Tip Three: Use Different Cases

- Type one word of the title in uppercase.
- Type one word of the title in lowercase.
- Never use a script font when typing all uppercase.

Bonus Tip: Overlap the Words

• Overlap words of a trophy tile.



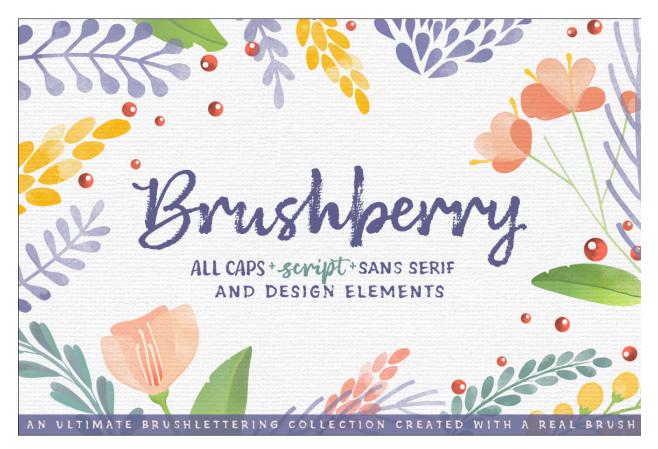


Page: Captain Jack by Jen White Photo: Jen White Kit: Collage Script Overlays 01 by The Committed Crafter, Collage Script Brushes 01 by The Committed Crafter Fonts: DJB Annalise, Joyful Script, Brushberry Sans Two



Website: <u>www.DigitalScrapper.com</u> Facebook Page: <u>https://www.facebook.com/DigitalScrapper/</u> Facebook Community Group: <u>https://www.facebook.com/groups/DigitalScrapper/</u> YouTube Channel: <u>https://www.youtube.com/channel/UCRv0U5W8Aif6kQW6MrDayow</u> Instagram: <u>https://www.instagram.com/digitalscrapper/</u> Contact Us: <u>Info@DigitalScrapper.com</u>

Products Used In This Tutorial






To purchase these products independently from a bundle, use these affiliate links: Brushberry Font: <u>https://www.designcuts.com/product/brushberry/?ref=jenwhite1</u> Joyful Font: <u>https://www.designcuts.com/product/joyful-script/?ref=jenwhite1</u>

OR, save more with our exclusive **All-Purpose Scrapbooking Bundle**: (bundle expires October 7, 2019) <u>https://www.designcuts.com/product/the-all-purpose-scrapbooking-bundle/?ref=jenwhite1</u>

REG PRICE: \$1132 DEAL PRICE: \$29 SAVE: 97%



REG PRICE: \$1132 DEAL PRICE: \$29 SAVE: 97%